

PROGRAMMABLE AC POWER SOURCE MODEL 61600 SERIES

Chroma Programmable AC Power Source 61600 series delivers pure, instrument grade AC power at very low cost. The 61600 series supplies the output voltage from 0 to 300VAC, and frequency from 15 to 1000Hz. It is suitable for commercial, avionics, and military applications from bench-top testing to mass production.

The 61600 series generates very clean AC output with distortion less than 0.3% at 50/60Hz. With the state-of-the-art PWM technology and power factor correction circuit, the 61600 series yields higher efficiency and delivers more output power. The 61600 series is capable of delivering up to 6 times of peak current compared to its maximum rated current that makes it ideal for inrush current test.

The AC+DC modes extend the applications not only pure AC voltage but also DC component for testing DC offset in laboratory. Users also can use an optional DC noise filter to get low noise and good stability DC voltage for testing. Applying the advanced DSP technology, the 61600 series is able to provide precision and high speed measurements such as RMS voltage, RMS current, true power, frequency, power factor, and current crest factor.

The 61600 series also provides an external analog input to amplify the analog signal from arbitrary signal generator. Thus, it is capable of simulating the unique waveform which observed in the field. Users also can control the amplitude of output voltage by a DC level. It is suitable to integrate Chroma AC source 61600 series into users' system.

For convenience sake, the 61600 series offers versatile front panel operations with LCD display and rotary knob. Users may also control the 61600 series AC source remotely via GPIB, RS232C or APG (Analog Programming) interface. Users can find Labview driver in NI's web site for programming.

The power-on self-diagnosis routine along with the full protections against OPP, OCP, OVP and OTP ensure the quality and reliability for the most demanding engineering tests and ATS applications.



Programmable AC Power Source

MODEL 61600 SERIES

Key Features:

Output Rating :
Power: 500VA (61601), 1000VA (61602)
1500VA (61603), 2000VA (61604)
4000VA (61605)

Voltage range: 0-150V/0-300V/Auto


- Frequency : 15Hz 1000Hz
- Compact size and weight attributable to advance PWM technology
- Built-in PFC, provide input power factor over 0.98 (full load)
- AC+DC output mode for voltage DC offset simulation
- Programmable slew rate setting for changing voltage and frequency
- Programmable voltage, current limit
- One-key recall for 9 different voltage and frequency
- Low output impedance for testing IEC 61000-3-2 (61605)
- Comprehensive measurement capability, V, Irms, Ipk, Inrush, P, Q, S, PF, CF of current and etc.
- High output current crest factor, ideal for inrush current testing
- Turn on, turn off phase angle control
 - TTL signal which indicates ON/OFF
 - 3 units combined to 3-phase power output
 - Easy-use software for operation and ON/OFF test
 - Optional analog programming interface
- Optional GPIB and RS-232C interface
- Full protection: OP,OC,OV and OT protection

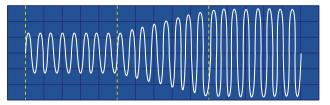


Chroma

1. SLEW RATE OF VOLTAGE AND FREQUENCY

Chroma Programmable AC Power Source 61600 Series use DSP technology to program voltage waveform. Users can change the voltage or frequency in only one step. Or users can set the slew rate to get a gradual increase or decrease of voltage and frequency. It can help users easily to test the power input range of their products, for example, 90V-264V/47Hz-63Hz.





2. ONE-KEY RECALL MODE

Chroma Programmable AC Power Source 61600 Series allows users to save 9 various voltage and frequency. Users can recall the value by only pressing "1" to "9" key. It can help testers or manufacture operators easily to change voltage or frequency for some fixed test conditions.

CHOICE 1 - 9 , PRESS	(ENTER) TO SAVE	MAIN PAGE
1. VAC = 90.0	F = 60.00	VDC = 0.0
2. VAC = 115.0	F = 60.00	VDC = 0.0
3. VAC = 230.0	F = 50.00	VDC = 0.0

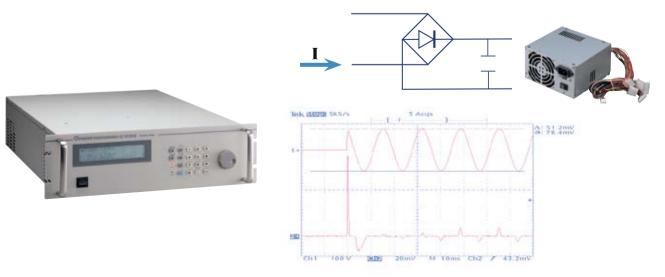
3. COMPREHENSIVE MEASUREMENTS

Chroma Programmable AC Power Source 61600 Series has built in a 16-bit precision measurement circuit and firmware utilities to measure the RMS voltage, RMS current, true power, power factor, peak repetitive current, inrush current, current crest factor, VA (apparent power), and VAR (reactive power). These comprehensive measurements make Chroma Programmable AC Power Source 61600 Series not only a power source but also a power meter.


VAC = 110.0	F = 60.00	VDC = 0.0 L	VAC = 110.0	F = 60.00	VDC= 0.0 L
V =110.0	F = 60.00	I = 0.74 ▲	VDC = 0.0	IDC = 0.00	IP = 3.8▲
P = 34.2	PF = 0.42	CF = 5.14 ▼	IS = 10.2	VA = 81.4	UAR = 73.9 ▼

4. HIGH OUTPUT CURRENT CREST FACTOR AND TURN ON / OFF PHASE ANGLE CONTROL

Chroma Programmable AC Power Source 61600 Series is capable of provide high output current crest factor (Max. 6). It delivers sufficient transient power required for testing most of switching made power circuits. The additive programmable turn on (off) phase angle control makes the 61600 series AC source ideal for inrush current test.



5. EASY-USE SOFTWARE: THE 61600 SERIES SOFTPANEL




Main Operation Menu




Auto Run (for ON/OFF or Burn in Test)

PANEL DESCRIPTION

Model 61601~61604





1. LCD Display

Show the test setup, operating status and readings

- 2. Page Up/Down Key Facilitate parameter data editing
- 3. Numeric Key

Data entry for test parameters

4. Rotary Knob

Regulate for Analog voltage, frequency and parameter setting

- 5. Power Switch
- 6. Output Indicator

Lighten when output is enable.

7. Output Enable Key

Enable or disable output.

- 8. External V Reference External programming voltage input
- 9. RS-232C Interface
- 10. GPIB Interface
- 11. Remote Sense Terminal

Use to compensate the line drop between source and testing point

12. Output Terminal

Connect output cable to the UUT

13. System Interface

For synchronizing signal and transient signal

14. Input Terminal

ORDERING INFORMATION

- 61601 : Programmable AC Source 0~300V, 15~1KHz / 500VA
- 61602 : Programmable AC Source 0~300V, 15~1KHz / 1KVA
- 61603 : Programmable AC Source 0~300V, 15~1KHz / 1.5KVA 61604 : Programmable AC Source 0~300V, 15~1KHz / 2KVA
- 61605 : Programmable AC Source 0~300V, 15~1KHz / 4KVA
- A615001 : Remote Interface Board for Model 61500/61600 series (External V Input, RS-232 Interface, GPIB Interface)
- A610004 : Universal Socket Center for Model 6512/6520/6530/ 6560/ 6415/6420/6430/61500/61600 series
- A615007 : Softpanel for Model 61500/61600 series
- A615008 : DC Noise Filter (Max.16A) for Model 61500/61600 series
- A600009 : GPIB Cable (200cm)
- A600010 : GPIB Cable (60cm)



SPECIFICATIO	NS							
Model	61601	61602	61603	61604	61605			
Output Phase	1	1	1	1	1			
Output Rating -AC								
Power/Phase	500VA	1000VA	1500VA	2000VA	4000VA			
Voltage				2000				
Range/Phase	150V/300V/Auto	150V/300V/Auto	150V/300V/Auto	150V/300V/Auto	150V/300VAuto			
Accuracy	0.2%+0.2%F.S.	0.2%+0.2%F.S.	0.2%+0.2%F.S.	0.2%+0.2%F.S.	0.2%+0.2%F.S.			
Resolution	0.1V	0.1V	0.1V	0.1V	0.1V			
Distortion*1	0.3% @ 50/60Hz1%,	0.3% @ 50/60Hz1%,	0.3% @ 50/60Hz1%,	0.3% @ 50/60Hz1%,	0.3% @ 50/60Hz1%,			
	15-1KHz (Typical)	15-1KHz (Typical)	15-1KHz (Typical)	15-1KHz (Typical)	15-1KHz (Typical)			
Line Regulation	0.1%	0.1%	0.1%	0.1%	0.1%			
Load Regulation *2	0.2%	0.2%	0.2%	0.1%	0.2%			
-	0.2 /8	0.2 /0	0.2 /6	0.2 /0	0.2 /0			
Max. Current/Phase	44/04/(150)//2001/)							
R.m.s.	4A/2A (150V/300V)	8A/4A (150V/300V)	12A/6A (150V/300V)	16A/8A (150V/300V)	32A/20A (150V/300V)			
Peak	24A/12A (150V/300V)	48A/24A (150V/300V)	72A/36A (150V/300V)	96A/48A (150V/300V)	192A/96A (150V/300V)			
Frequency								
Range	DC,15-1KHz	DC,15-1KHz	DC,15-1KHz	DC,15-1KHz	DC,15-1KHz			
Accuracy	0.15%	0.15%	0.15%	0.15%	0.15%			
Output Rating-DC								
Power	250W	500W	750W	1000W	2000W			
Voltage	212V/424V	212V/424V	212V/424V	212V/424V	212V/424V			
Current(per phase)	2A/1A (212V/424V)	4A/2A (212V/424V)	6A/3A (212V/424V)	8A/4A (212V/424V)	16A/8A (212V/424V)			
Programmable Output In	npedance							
Range			0Ω+200µH ~ 1Ω+1mH					
Harmonics & Inter-harm	onics Simulation							
Bandwidth	2400Hz	2400Hz	2400Hz	2400Hz	2400Hz			
Input Rating	2100112	LIGONE	2100112	LIGONE	LIGONE			
Voltage Range	90-250V, 1ø	90-250V, 1ø	90-250V, 1ø	90-250V, 1ø	190-250V, 3ø			
Frequency Range	47-63Hz	47-63Hz	47-63Hz	47-63Hz	47-63Hz			
Current(per phase)	10A Max. @ 90V	18A Max. @ 90V	22A Max. @ 90V	28A Max. @ 90V	14A Max. @ 190V			
Power Factor *3	0.97 Min.	0.97 Min.	0.98 Min.	0.98 Min.	0.98 Min.			
	0.97 101111.	0.97 WIIII.	0.90 101111.	0.90 WIIII.	0.90 101111.			
Measurement								
Voltage	4501//0001/		4501//0001	4501//0001/	4501//0001/			
Range/Phase	150V/300V	150V/300V	150V/300V	150V/300V	150V/300V			
Accuracy	0.2%+0.2%F.S.	0.2%+0.2%F.S.	0.2%+0.2%F.S.	0.2%+0.2%F.S.	0.2%+0.2%F.S.			
Resolution	0.1V	0.1V	0.1V	0.1V	0.1V			
Current								
Range(peak)	24A	48A	72A	96A	192A			
Accuracy(r.m.s.)	0.4%+0.3%F.S.	0.4%+0.3%F.S.	0.4%+0.3%F.S.	0.4%+0.3%F.S.	0.4%+0.3%F.S.			
Accuracy(peak)	0.4%+0.6%F.S.	0.4%+0.6%F.S.	0.4%+0.6%F.S.	0.4%+0.6%F.S.	0.4%+0.6%F.S.			
Power								
Accuracy	0.4%+0.4%F.S.	0.4%+0.4%F.S.	0.4%+0.4%F.S.	0.4%+0.4%F.S.	0.4%+0.4%F.S.			
Resolution	0.1W	0.1W	0.1W	0.1W	0.1W			
Others								
Interface		GPIB,RS-232 (Optional)						
Temperature			an ingine hor (optional)					
Operating	0~40°C	0~40°C	0~40°C	0 ~ 40°C	0 ~ 40°C			
Storage	-40~+85°C	-40~+85°C	-40~+85°C	-40~+85°C	-40°C			
Storage Safety & EMC	-40~+00 0	-40~+00 0		-40~+00 0	-40~+00 0			
	400 100 C	100100.6 E70mm	CE (Include EMC & LVD)	400100.6 E70mm	100 DEE 0			
Dimensions(WxHxD)	482 x 132.6 x 570mm	482 x 132.6 x 570mm	482 x 132.6 x 570mm	482 x 132.6 x 570mm	482 x 265.9 x 570 mm			
Weight	20 kg	20 kg	21 kg	21 kg	36 kg			

All specifications are subject to change without notice.

Note 1 : Maximum distortion is tested on output 125VAC (150V RANGE) and 250VAC (300V RANGE) with maximum current to linear load.

Note 2 : Load regulation is tested with sinewave and remote sense.

Note 3 : Input power factor is tested on input 220V, full load condition.

Developed and Manufactured by : CHROMA ATE INC.

THEOMA ALL INC. 致茂電子股份有限公司 HEADQUARTERS

66, Hwaya 1st Rd., Hwaya Technology Park, Kueishan, Taoyuan 33383, Taiwan Tei: +886-3-327-9999 Fax: +886-3-327-8898 http://www.chromaate.com E-mail: chroma@chroma.com.tw

U.S.A. CHROMA ATE INC. (U.S.A.) 7 Chrysler Irvine, CA 92618 Tel: +1-949-421-0355 Fax: +1-949-421-0353 Toll Free: +1-800-478-2026

EUROPE CHROMA ATE EUROPE B.V. Morsestraat 32, 6716 AH Ede, The Netherlands Tel: +31-318-648282 Fax: +31-318-648288 CHINA CHROMA ELECTRONICS (SHENZHEN) CO., LTD. 8F, No.4, Nanyou Tian An Industrial Estate, Shenzhen, China PC: 518054 Tel: +86-755-2664-4598 Fax: +86-755-2641-9620 Distributed by:



7 allée de l'Europe 67960 ENTZHEIM T +33 3 88 10 30 40 www.electrona.fr Worldwide Distribution and Service Network 61600-200806-2000